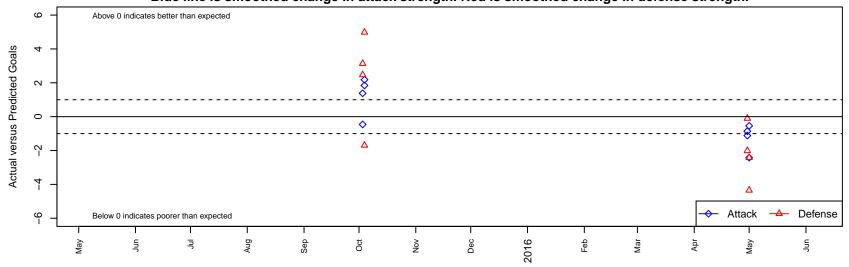
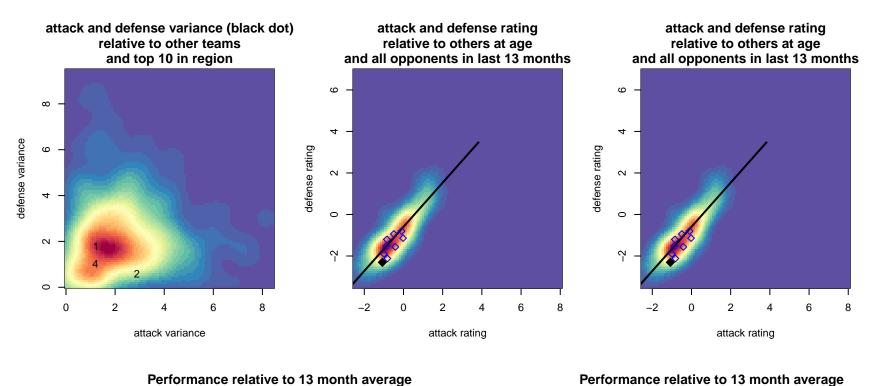
## **Jackson Hole United White B03**

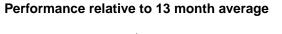
, WY B03 total strength=314 attack=0.34 defense=0.1 alt names used: JACKSON HOLE UNITED 03-04B WHITE (W) 2015 GEM State Challenge U12B Silver West I JACKSON HOLE YS U12B WHITE (WY)

Venues played: 2015 Canyon Rim Classic U12 B American U12

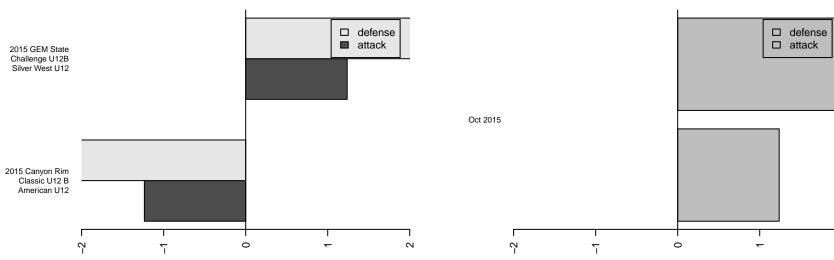
**Jackson Hole United White B03** Dots are actual minus expected GF (blue circles) and GA (red triangles). Blue line is smoothed change in attack strength. Red is smoothed change in defense strength.



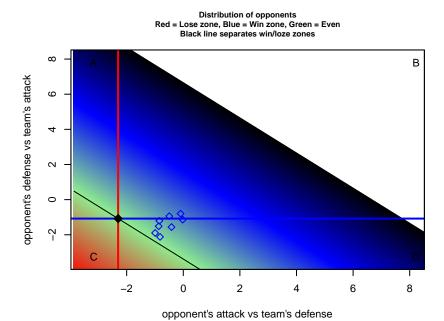




average number of goals per game relative to expected



average number of goals per game relative to expected



olot. A=Neither has attack advantage, B=Opponent has both attack and defense advantage, C=Opponent has both attack and defense disadvantage, D=Both have

date	home		away		venue	pred.home	pred.away
2016-05-01	PVSC United Apollo B03	7	Jackson Hole United White B03	1	2015 Canyon Rim Classic U12 B American U	2.65	3.42
2016-05-01	Jackson Hole United White B03	3	Green River Spurs B03	6	2015 Canyon Rim Classic U12 B American U	3.54	3.58
2016-04-30	Boise Nationals Barcelona Black B03	5	Jackson Hole United White B03	1	2015 Canyon Rim Classic U12 B American U	2.98	1.86
2016-04-30	Blackbirds Inferno B03	5	Jackson Hole United White B03	0	2015 Canyon Rim Classic U12 B American U	4.89	1.12
2015–10–04	Idaho Inferno B03	1	Jackson Hole United White B03	4	2015 GEM State Challenge U12B Silver Wes	5.98	1.82
2015–10–04	Jackson Hole United White B03	3	FC Nova SuperNova Black B04	8	2015 GEM State Challenge U12B Silver Wes	1.16	6.31
2015-10-03	Idaho Arsenal United B03	2	Jackson Hole United White B03	2	2015 GEM State Challenge U12B Silver Wes	4.47	2.46
2015-10-03	Jackson Hole United White B03	4	Boise Nationals Barcelona Red B03	0	2015 GEM State Challenge U12B Silver Wes	2.62	3.13